EL 2400

Sanitary Electromagnetic Flow Meter

Description

The EL 2400 series of electromagnetic sensors represent the state of the art for accurate sanitary flow measurement. This new generation of sensors covers the temperature range -40 to 284°F and is available in linesizes from 1" through 4".

An electromagnetic flow meter bases its operation on the Faraday Principal, by which a conductor crossing a magnetic field generates a potential. The resultant potential is directly proportional to the flow velocity. The EL 2400 series flow meters are manufactured from 304 stainless and are internally lined with PTFE. The meter can be supplied with either Tri-Clamp or DIN 11851 end connections. The electrodes in the standard unit are AISI 316L, but the meter can be supplied with electrodes manufactured in other materials such as Hastelloy or titanium according to the chemical compatibility of the liquid.

Electronics available for the EL 2400 series consists of a base transmitter with optional panel mounted display, as well as a multiple output converter with integral display. Electronics can be mounted directly on the flow meter or remotely mounted. When the electronics are remotely mounted the entire flow meter meets IP 68 suitable for permanent immersion in water to a depth of 1.5 meters.

Features

- High accuracy
- · No moving parts
- · Compact design
- Diagnostics Empty pipe detection
- Sealed electrode and coil assembly provides immunity to humidity variation and IP68 protection
- · Wide rangeability with a single unit
- · No pressure drop
- · Bidirectional capability
- · High temperature standard
- -4 to 320°F



Model EL 2400 Electromagnetic Flow Meter

Specifications

Accuracy	±0.2% of reading plus zero stability
Zero stability	±0.1% of full scale

Repeatability ±0.1%

Max Fluid Velocity 10 m/s (to maximize performance, size meter to operate has high up

in its flow range as possible)

Nominal Line Sizes 1",1 1/4", 1 1/2", 2", 2 1/2", 3", 4"

Tube & Fitting Material 304 stainless steel
Electrode Material AISI 316L (standard)
Hastelloy C22

Hastelloy C22
Titanium

Liner Material PTFE

Temperature Range -40 to 284°F (remote electronics) -4 to 140°F (integral electronics)

Max Pressure 16 bar (232psi)
Max Cable Length 100 meters

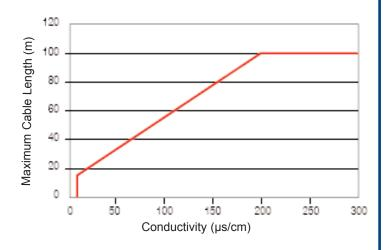
Min Conductivity 5 μ S/cm, 20 μ S/cm for DI water Rating IP 68 to a depth of 1.5 meters Straight Run 5D upstream and 3D downstream

minimum

End connections Triclamp & DIN 11851 EMC/CE approvals EN 61326:1997 to EN 61326/A3:2003



Maximum Cable Length VS Conductivity



EL 2400 Flow Range

Nominal Diameter	Minimum Flow*	Maximum Flow		
1"	1.60gpm	80gpm		
1 1/4"	2.64gpm	132gpm		
1 1/2"	4.00gpm	200gpm		
2"	6.60gpm	330gpm		
2 1/2"	10.56gpm	528gpm		
3"	16.00gpm	800gpm		
4"	26.40gpm	1320gpm		

^{*} Minimum flow rate is defined as the flow rate at 0.2 m/s and maximum flow is defined at 10 m/s. The meter will function at a turndown of 1000:1 at reduced accuracy

Compatible Electronics



MC 608A/B Series Features

- · High end controller
- · Bi directional functionality
- AC and DC versions
- Battery powered version (6 to 10 Year life)
- Internal Data logging
- · Low power consumption mode
- · Large graphics display
- Digital outputs
- Analog outputs
- Alarm outputs
- · Windows based programming tool

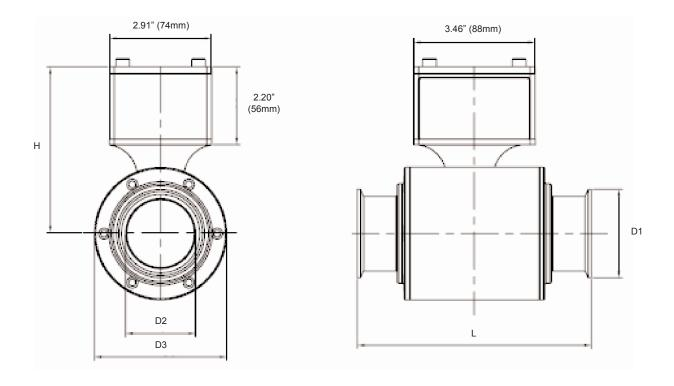


MC 106 Series Features

- Base level transmitter
- · ABS or panel mount enclosure
- Frequency output (1)
 Scaled or linear pulse
 Alarm or direction function
- 4 (0) 20mA analog output
- AC and DC versions
- 2 line 16 character display
- High / low auto range function
- Diagnostics
 Empty pipe
 Coil and electrode fault

Dimensions

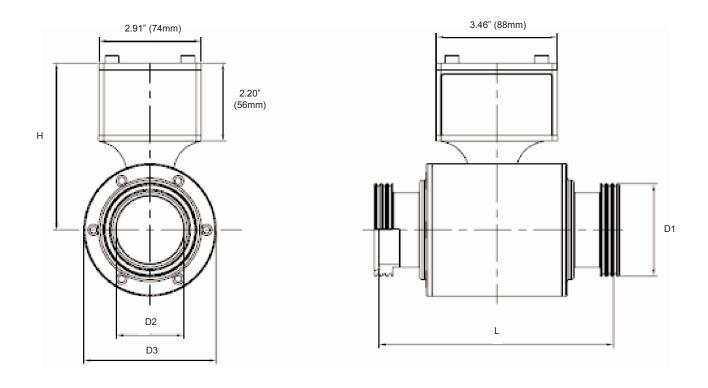
Overall Dimensions Triclamp Fittings



Nominal Diameter	DN	D1	D2	D3	н	L
1"	25	1.99" 50.5mm	0.87" 22mm	2.63" 67mm	4.65" 118mm	6.77" 172mm
1 1/4"	32	1.99" 50.5mm	1.10" 28mm	3.15" 80mm	4.92" 125mm	6.77" 172mm
1 1/2"	40	1.99" 50.5mm	1.30" 33mm	3.39" 86mm	5.04" 128mm	6.77" 172mm
2"	50	2.52" 64mm	1.89" 48mm	3.78" 96mm	5.28" 134mm	6.77" 172mm
2 1/2"	65	3.05" 77.5mm	2.40" 61mm	4.72" 120mm	5.75" 146mm	7.56" 192mm
3"	80	3.58" 91mm	2.95" 75mm	5.12" 130mm	5.91" 150mm	7.56" 192mm
4"	100	4.69" 119mm	3.62" 92mm	6.14" 156mm	6.46" 164mm	7.56" 192mm

Dimensions

Overall Dimensions DIN 11851 Fittings



Nominal Diameter	DN	D1	D2	D3	н	L
1"	25	2.05" 52mm	0.87" 22mm	2.63" 67mm	4.65" 118mm	6.77" 172mm
1 1/4"	32	2.28" 58mm	1.10" 28mm	3.15" 80mm	4.92" 125mm	6.77" 172mm
1 1/2"	40	2.56" 65mm	1.30" 33mm	3.39" 86mm	5.04" 128mm	6.77" 172mm
2"	50	3.07" 78mm	1.89" 48mm	3.78" 96mm	5.28" 134mm	6.77" 172mm
2 1/2"	65	3.74" 95mm	2.40" 61mm	4.72" 120mm	5.75" 146mm	7.56" 192mm
3"	80	4.33" 110mm	2.95" 75mm	5.12" 130mm	5.91" 150mm	7.56" 192mm
4"	100	5.12" 130mm	3.62" 92mm	6.14" 156mm	6.46" 164mm	7.56" 192mm

EL 2400

EL2400 System Model Number

